Chapter 18: Distributed Databases

- Distributed Data Storage
- Network Transparency
- Distributed Query Processing
- Distributed Transaction Model
- Commit Protocols
- Coordinator Selection
- Concurrency Control
- Deadlock Handling
- Multidatabase Systems

Distributed Database System

- Database is stored on several computers that communicate via media such as wide-area networks, telephone lines, or local area networks.
- Appears to user as a single system
- Processes complex queries
- Processing may be done at a site other than the initiator of the request
- Transaction management
- Optimization of queries provided automatically

Distributed Data Storage

Assume relational data model

- Replication: system maintains multiple copies of data, stored in different sites, for faster retrieval and fault tolerance.
- Fragmentation: relation is partitioned into several fragments stored in distinct sites.
- Replication and fragmentation: relation is partitioned into several fragments; system maintains several identical replicas of each such fragment.

Data Replication

- A relation or fragment of a relation is replicated if it is stored redundantly in two or more sites.
- Full replication of a relation is the case where the relation is stored at all sites.
- Fully redundant databases are those in which every site contains a copy of the entire database.

Data Replication (Cont.)

- Advantages of Replication
 - Availability: failure of a site containing relation *r* does not result in unavailability of *r* if replicas exist.
 - Parallelism: queries on *r* may be processed by several nodes in parallel.
 - Reduced data transfer: relation *r* is available locally at each site containing a replica of *r*.
- Disadvantages of Replication
 - Increased cost of updates: each replica of relation r must be updated.
 - Increased complexity of concurrency control: concurrent updates to distinct replicas may lead to inconsistent data unless special concurrency control mechanisms are implemented.

Data Fragmentation

- Division of relation *r* into *fragments r*₁, *r*₂, ..., *r_n* which contain sufficient information to reconstruct relation *r*.
- Horizontal fragmentation: each tuple of *r* is assigned to one or more fragments.
- Vertical fragmentation: the schema for relation *r* is split into several smaller schemas.
 - All schemas must contain a common candidate key (or superkey) to ensure lossless join property.
 - A special attribute, the *tuple-id* attribute may be added to each schema to serve as a candidate key.
- Fragments may be successively fragmented to an arbitrary depth. Vertical and horizontal fragmentation can be mixed.
- Example: relation *account* with following schema

Account-schema = (branch-name, account-number, balance)

Horizontal Fragmentation of account Relation

branch-name	account-number	balance
Hillside	A-305	500
Hillside	A-226	336
Hillside	A-155	62

account₁

branch-name	account-number	balance
Valleyview	A-177	205
Valleyview	A-402	10000
Valleyview	A-408	1123
Valleyview	A-639	750

account₂

Vertical Fragmentation of *deposit* **Relation**

branch-name	customer-name		e tuple	tuple-id	
Hillside		.owman	1		
Hillside C		Camp	2	2	
		Camp	3	23	
-		Kahn	4	4	
-		Kahn	5	5	
Valleyview	yview k		6	6	
Valleyview	Green		7	7	
	dep	oosit ₁			
account-nun	nber	balance	tuple-ic	7	
A-305	A-305		1		
A-226	A-226		2		
A-177	A-177		3		
A-402	A-402		4		
A-155	A-155		5		
A-408	A-408		6		
A-639	A-639		7		
	der	posit ₂			

Advantages of Fragmentation

- Horizontal:
 - allows parallel processing on a relation
 - allows a global table to be split so that tuples are located where they are most frequently accessed
- Vertical:
 - allows for further decomposition than can be achieved with normalization
 - tuple-id attribute allows efficient joining of vertical fragments
 - allows parallel processing on a relation
 - allows tuples to be split so that each part of the tuple is stored where it is most frequently accessed

Network Transparency

- Degree to which system users may remain unaware of the details of how and where the data items are stored in a distributed system
- Consider transparency issues in relation to:
 - Naming of data items
 - Replication of data items
 - Fragmentation of data items
 - Location of fragments and replicas

Naming of Data Items – Criteria

- 1. Every data item must have a system-wide unique name.
- 2. It should be possible to find the location of data items efficiently.
- 3. It should be possible to change the location of data items transparently.
- 4. Each site should be able to create new data items autonomously.

Centralized Scheme — Name Server

- Structure:
 - name server assigns all names
 - each site maintains a record of local data items
 - sites ask name server to locate non-local data items
- Advantages:
 - satisfies naming criteria 1-3
- Disadvantages:
 - does not satisfy naming criterion 4
 - name server is a potential performance bottleneck
 - name server is a single point of failure

Use of Aliases

- Alternative to centralized scheme: each site prefixes its own site identifier to any name that it generates, i.e., *site*17.*account*.
 - Fulfills having a unique identifier, and avoids problems associated with central control.
 - However, fails to achieve network transparency.
- Solution: Create a set of *aliases* for data items; Store the mapping of aliases to the real names at each site.
- The user can be unaware of the physical location of a data item, and is unaffected if the data item is moved from one site to another.

Use of Aliases (Cont.)

- Each replica and each fragment of a data item must have a unique name.
 - Use postscripts to determine those replicas that are replicas of the same data item, and those fragments that are fragments of the same data item.
 - fragments of same data item: ".f1", ".f2", ..., ".fn"
 - replicas of same data item: ".*r*1", ".*r*2", . . . , ".*rn*"

site17.account.f3.r2

refers to replica 2 of fragment 3 of *account*; this item was generated by site 17.

Name-Translation Algorithm

```
if name appears in the alias table
  then expression := map (name)
  else expression := name;
function map (n)
if n appears in the replica table
  then result := name of replica of n;
if n appears in the fragment table
  then begin
           result := expression to construct fragment;
           for each n' in result do begin
               replace n' in result with map (n');
           end
       end
return result;
```

Example of Name-Translation Scheme

- A user at the Hillside branch, (site S₁), uses the alias local-account for the local fragment account.f1 of the account relation.
- When this user references *local-account*, the query-processing subsystem looks up *local-account* in the alias table, and replaces *local-account* with *S1.account.f1*.
- If *S*1.*account.f1* is replicated, the system must consult the replica table in order to choose a replica.
- If this replica is fragmented, the system must examine the fragmentation table to find out how to reconstruct the relation.
- Usually only need to consult one or two tables, however, the algorithm can deal with any combination of successive replication and fragmentation of relations.

Transparency and Updates

- Must ensure that all replicas of a data item are updated and that all affected fragments are updated.
- Consider the *account* relation and the insertion of the tuple:

("Valleyview", A-733, 600)

• Horizontal fragmentation of *account*

account₁ = $\sigma_{branch-name=}$ "Hillside" (account) account₂ = $\sigma_{branch-name=}$ "Valleyview" (account)

- Predicate P_i is associated with the *i*th fragment
- Apply P_i to the tuple ("Valleyview", A-733, 600) to test whether that tuple must be inserted in the *i*th fragment
- Tuple inserted into *account*₂

Transparency and Updates (Cont.)

- Vertical fragmentation of *deposit* into *deposit*₁ and *deposit*₂
- The tuple ("Valleyview", A-733, 'Jones", 600) must be split into two fragments:
 - one to be inserted into *deposit*₁
 - one to be inserted into $deposit_2$
- If *deposit* is replicated, the tuple ("Valleyview", A-733, "Jones"600) must be inserted in all replicas
- Problem: If *deposit* is accessed concurrently it is possible that one replica will be updated earlier than another (see section on Concurrency Control).

Distributed Query Processing

- For centralized systems, the primary criterion for measuring the cost of a particular strategy is the number of disk accesses.
- In a distributed system, other issues must be taken into account:
 - The cost of data transmission over the network.
 - The potential gain in performance from having several sites process parts of the query in parallel.

Query Transformation

- Translating algebraic queries to queries on fragments.
 - It must be possible to construct relation *r* from its fragments
 - Replace relation *r* by the expression to construct relation *r* from its fragments
- Site selection for query processing.

Example Query

• Consider the horizontal fragmentation of the *account* relation into

account₁ = $\sigma_{branch-name}$ = "Hillside" (account) account₂ = $\sigma_{branch-name}$ = "Valleyview" (account)

• The query $\sigma_{branch-name}$ = "Hillside" (account) becomes

 $\sigma_{branch-name="Hillside"}$ (account₁ \cup account₂)

which is optimized into

```
\sigma_{branch-name=} "Hillside" (account<sub>1</sub>) \cup
```

 $\sigma_{branch-name="Hillside"}$ (account₂)

Example Query (Cont.)

- Since *account*₁ has only tuples pertaining to the Hillside branch, we can eliminate the selection operation.
- Apply the definition of *account*₂ to obtain

 $\sigma_{branch-name=}$ "Hillside" ($\sigma_{branch-name=}$ "Valleyview" (*account*))

- This expression is the empty set regardless of the contents of the *account* relation.
- Final strategy is for the Hillside site to return *account*₁ as the result of the query.

Simple Join Processing

Consider the following relational algebra expression in which the three relations are neither replicated nor fragmented

account \bowtie depositor \bowtie branch

- *account* is stored at site S_1
- depositor at S_2
- branch at S_3
- For a query issued at site *S*_{*l*}, the system needs to produce the result at site *S*_{*l*}.

Possible Query Processing Strategies

- Ship copies of all three relations to site S_l and choose a strategy for processing the entire query locally at site S_l .
- Ship a copy of the *account* relation to site S_2 and compute $temp_1 = account \bowtie depositor$ at S_2 . Ship $temp_1$ from S_2 to S_3 , and compute $temp_2 = temp_1 \bowtie branch$ at S_3 . Ship the result $temp_2$ to S_1 .
- Devise similar strategies, exchanging the roles of S_1 , S_2 , S_3 .
- Must consider following factors:
 - amount of data being shipped
 - cost of transmitting a data block between sites
 - relative processing speed at each site

Semijoin Strategy

- Let r_1 be a relation with schema R_1 stored at site S_1 Let r_2 be a relation with schema R_2 stored at site S_2
- Evaluate the expression $r_1 \bowtie r_2$, and obtain the result at S_1 .
 - 1. Compute *temp*1 $\leftarrow \Pi_{R_1 \cap R_2}(r_1)$ at S_1 .
 - 2. Ship *temp*1 from S_1 to S_2 .
 - 3. Compute *temp*2 \leftarrow $r_2 \bowtie$ *temp*1 at S_2 .
 - 4. Ship *temp*2 from S_2 to S_1 .
 - 5. Compute $r_1 \bowtie temp2$ at S_1 . This is the result of $r_1 \bowtie r_2$.

Formal Definition

• The semijoin of r_1 with r_2 , is denoted by:

 $r_1
hdots < r_2$

it is defined by:

 $\Pi_{R_1} (r_1 \bowtie r_2)$

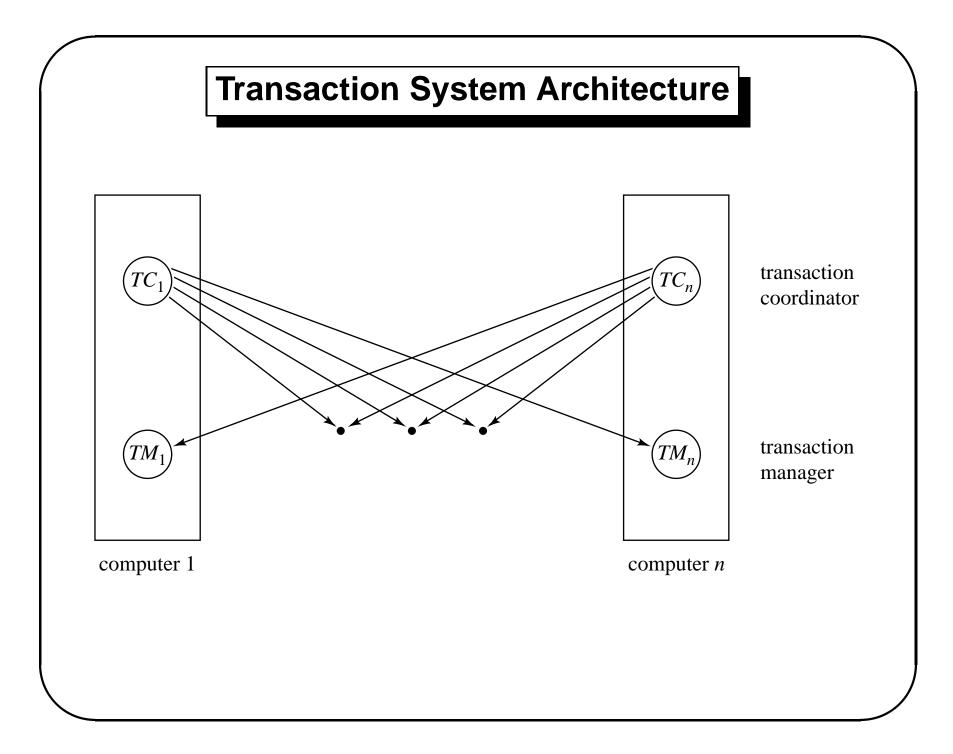
- Thus, $r_1 \triangleright < r_2$ selects those tuples of r_1 that contributed to $r_1 \bowtie r_2$.
- In step 3 above, $temp2 = r_2 \triangleright < r_1$.
- For joins of several relations, the above strategy can be extended to a series of semijoin steps.

Join Strategies that Exploit Parallelism

- Consider $r_1 \bowtie r_2 \bowtie r_3 \bowtie r_4$ where relation r_i is stored at site S_i . The result must be presented at site S_1 .
- Pipelined-join strategy
 - r_1 is to S_2 and $r_1 \bowtie r_2$ is computed at S_2 ; simultaneously r_3 is shipped to S_4 and $r_3 \bowtie r_4$ is computed at S_4
 - S_2 ships tuples of $(r_1 \bowtie r_2)$ to S_1 as they are produced; S_4 ships tuples of $(r_3 \bowtie r_4)$ to S_1
 - Once tuples of $(r_1 \bowtie r_2)$ and $(r_3 \bowtie r_4)$ arrive at S_1 , $(r_1 \bowtie r_2) \bowtie (r_3 \bowtie r_4)$ is computed in parallel with the computation of $(r_1 \bowtie r_2)$ at S_2 and the computation of $(r_3 \bowtie r_4)$ at S_4 .

Distributed Transaction Model

- Transactions may access data at several sites
- Each site has a *local transaction manager* responsible for:
 - Maintaining a log for recovery purposes.
 - Participating in coordinating the concurrent execution of the transactions executing at that site.
- Each site has a *transaction coordinator*, which is responsible for:
 - Starting the execution of transactions that originate at the site.
 - Distributing subtransactions to appropriate sites for execution.
 - Coordinating the termination of each transaction that originates at the site, which may result in the transaction being committed at all sites or aborted at all sites.

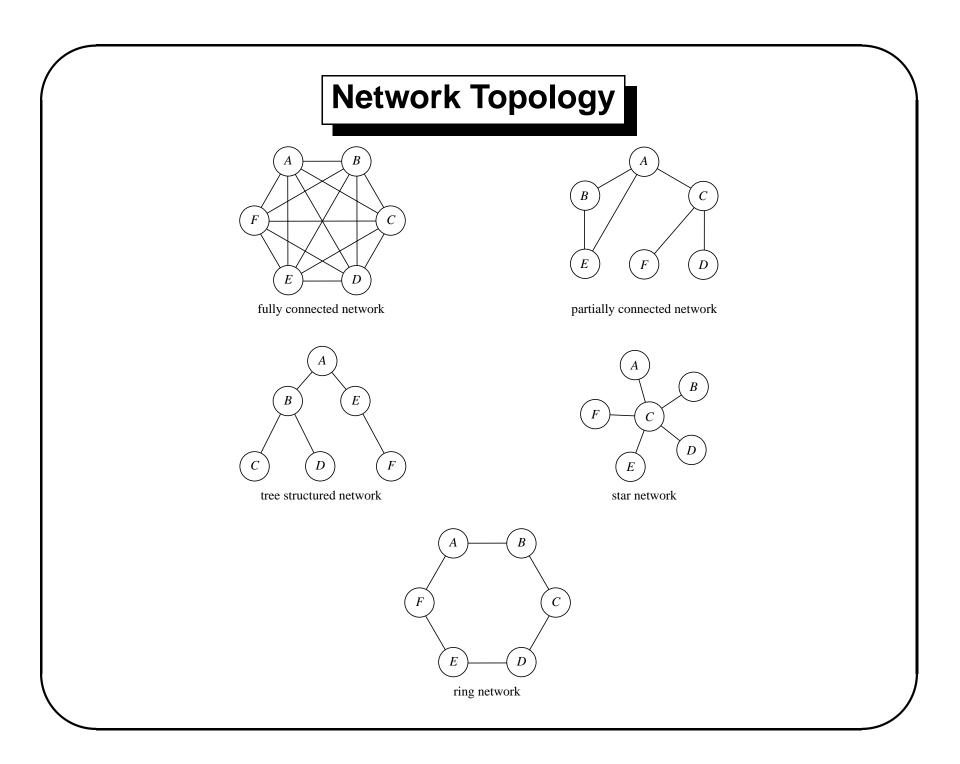


System Failure Modes

- Failures unique to distributed systems:
 - Failure of a site.
 - Loss of messages.
 - Failure of a communication link.
 - Network partition.
- The configurations of how sites are connected physically can be compared in terms of:
 - Installation cost.
 - Communication cost.
 - Availability.

System Failure Modes (Cont.)

- Partially connected networks have direct links between some, but not all, pairs of sites.
 - Lower installation cost than fully connected network
 - Higher communication cost to *route* messages between two sites that are not directly connected



Network Topology (Cont.)

- A *partitioned* system is split into two (or more) subsystems (*partitions*) that lack any connection.
- Tree-structured: low installation and communication costs; the failure of a single link can partition network
- Ring: At least two links must fail for partition to occur; communication cost is high
- Star:
 - the failure of a single link results in a network partition, but since one of the partitions has only a single site it can be treated as a single-site failure
 - low communication cost
 - failure of the central site results in every site in the system becoming disconnected

Robustness

- A robust system must:
 - Detect site or link failures
 - Reconfigure the system so that computation may continue.
 - Recover when a processor or link is repaired.
- Handling failure types:
 - Retransmit lost messages.
 - Unacknowledged retransmits indicate link failure; find alternative route for message.
 - Failure to find alternative route is a symptom of network partition.
- Network link failures and site failures are generally indistinguishable.

Procedure to Reconfigure System

- If replicated data is stored at the failed site, update the catalog so that queries do not reference the copy at the failed site.
- Transactions active at the failed site should be aborted.
- If the failed site is a central server for some subsystem, an *election* must be held to determine the new server.
- Reconfiguration scheme must work correctly in case of network partitioning; must avoid:
 - Electing two or more central servers in distinct partitions.
 - Updating replicated data item by more than one partition
- Represent recovery tasks as a series of transactions; concurrent control subsystem and transaction management subsystem may then be relied upon for proper reintegration.

Commit Protocols

- Commit protocols are used to ensure atomicity across sites
 - a transaction which executes at multiple sites must either be committed at all the sites, or aborted at all the sites.
 - not acceptable to have a transaction committed at one site and aborted at another
- The *two-phase commit* (2PC) protocol is widely used will study this first
- The *three-phase commit* (3PC) protocol is more complicated and more expensive, but avoids some drawbacks of two-phase commit protocol.

Two-Phase Commit Protocol (2PC)

- Assumes *fail-stop* model failed sites simply stop working, and do not cause any other harm, such as sending incorrect messages to other sites.
- Execution of the protocol is initiated by the coordinator after the last step of the transaction has been reached
- The protocol involves all the local sites at which the transaction executed
- Let *T* be a transaction initiated at site S_i , and let the transaction coordinator at S_i be C_i .

Phase 1: Obtaining a Decision

- Coordinator asks all participants to *prepare* to commit transaction *T_i*
 - C_i adds the record < prepare T> to the log and forces log to stable storage
 - sends prepare T message to all sites at which T executed
- Upon receiving message, transaction manager at site determines if it can commit the transaction
 - if not, add a record <**no** *T*> to the log and send **abort** *T* message to C_i
 - if the transaction can be committed, then:
 - * add the record <**ready** T> to the log
 - * force all log records for T to stable storage
 - * send **ready** T message to C_i

Phase 2: Recording the Decision

- *T* can be committed if *C_i* received a **ready** *T* message from all the participating sites; otherwise *T* must be aborted
- Coordinator adds a decision record, <commit T> or
 <abort T>, to the log and forces record onto stable storage
 Once that record reaches stable storage it is irrevocable (even if failures occur)
- Coordinator sends a message to each participant informing it of the decision (commit or abort)
- Participants take appropriate action locally

Handling of Failures – Site Failure

When site S_k recovers, it examines its log to determine the fate of transactions active at the time of the failure

- Log contains < commit *T*> record: site executes redo(*T*).
- Log contains <**abort** *T*> record: site executes **undo**(*T*).
- Log contains <ready T> record: site must consult C_i to determine the fate of T.
 - if T committed, **redo**(T)
 - if T aborted, **undo**(T)
- The log contains no control records concerning *T*: implies that *S_k* failed before responding to the **prepare** *T* message from *C_i*
 - since the failure of S_k precludes the sending of such a response, C_i must abort T
 - S_k must execute **undo**(T)

Handling of Failures – Coordinator Failure

If coordinator fails while the commit protocol for T is executing, then participating sites must decide on T's fate:

- If an active site contains a <commit T> record in its log, then T must be committed.
- If an active site contains an <**abort** *T*> record in its log, then *T* must be aborted.
- If some active site does *not* contain a <**ready** *T*> record in its log, then the failed coordinator C_i cannot have decided to commit *T*. Can therefore abort *T*.
- If none of the above cases holds, then all active sites must have a <ready T> record in their logs, but no additional control records (such as <abort T> or <commit T>). In this case active sites must wait for C_i to recover, to find decision.
- *Blocking* problem: active sites may have to wait for failed coordinator to recover.

Handling of Failures – Network Partition

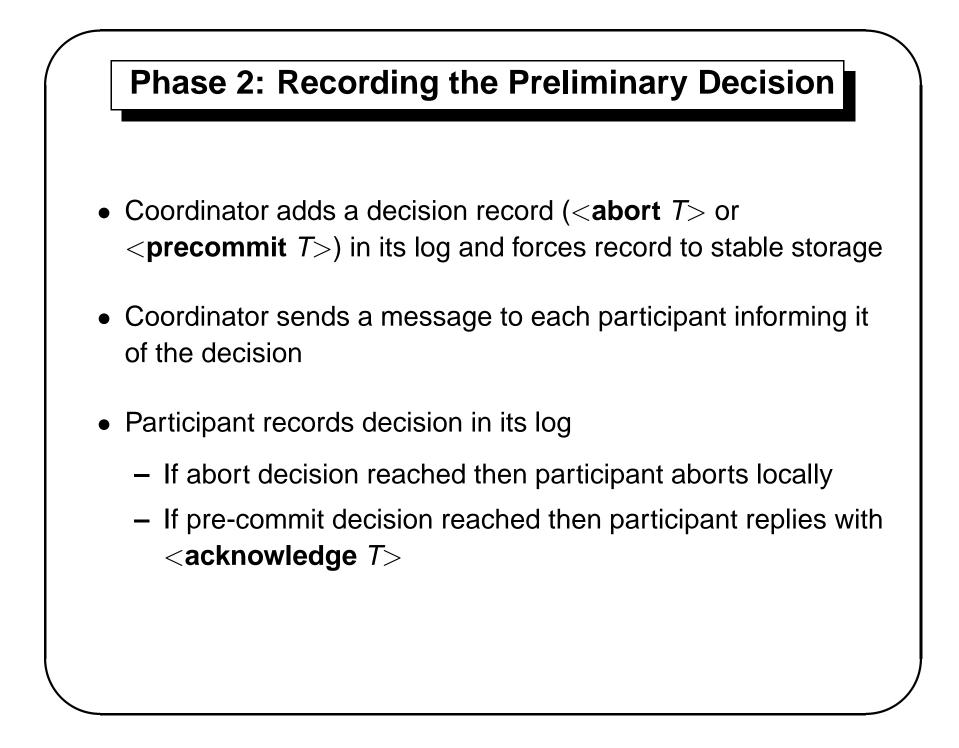
- If the coordinator and all its participants remain in one partition, the failure has no effect on the commit protocol.
- If the coordinator and its participants belong to several partitions:
 - Sites that are not in the partition containing the coordinator think the coordinator has failed, and execute the protocol to deal with failure of the coordinator.
 - * No harm results, but sites may still have to wait for decision from coordinator
 - The coordinator and the sites that are in the same partition as the coordinator think that the sites in the other partition have failed, and follow the usual commit protocol.
 - * Again, no harm results

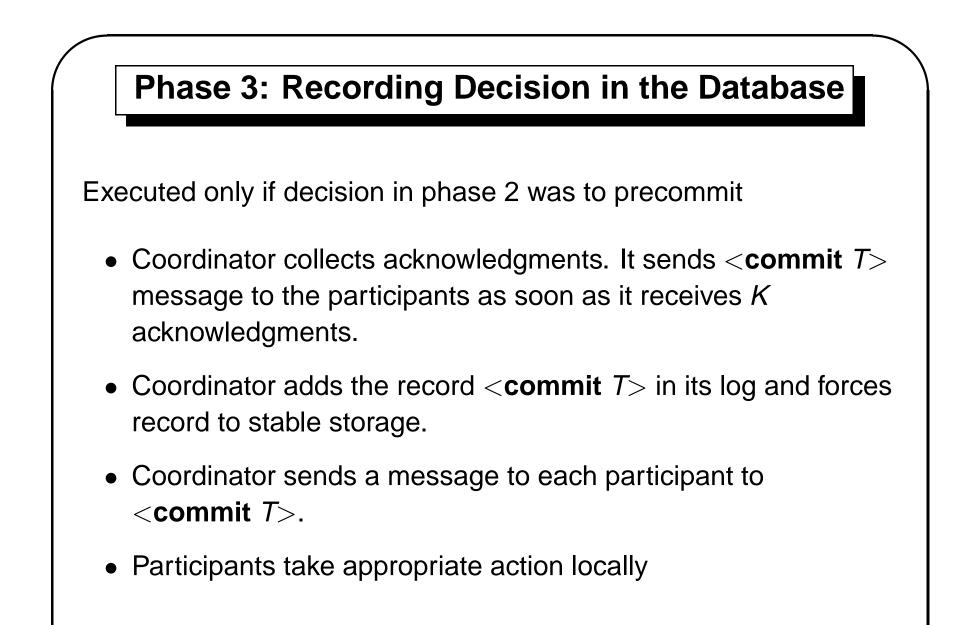
Recovery and Concurrency Control

- In-doubt transactions have a <ready T>, but neither a
 <commit T>, nor an <abort T> log record.
- The recovering site must determine the commit–abort status of such transactions by contacting other sites; this can slow and potentially block recovery.
- Recovery algorithms can note lock information in the log.
 - Instead of <ready T>, write out <ready T, L>
 L = list of locks held by T when the log is written (read locks can be omitted).
 - For every in-doubt transaction T, all the locks noted in the <**ready** T, L> log record are reacquired.
- After lock reacquisition, transaction processing can resume; the commit or rollback of in-doubt transactions is performed concurrently with the execution of new transactions.

Three Phase Commit (3PC)

- Assumptions:
 - No network partitioning
 - At any point, at least one site must be up.
 - At most *K* sites (participants as well as coordinator) can fail
- Phase 1: Obtaining Preliminary Decision: Identical to 2PC Phase 1.
 - Every site is ready to commit if instructed to do so
 - Under 2PC each site is obligated to wait for decision from coordinator
 - Under 3PC, knowledge of pre-commit decision can be used to commit despite coordinator failure





Handling Site Failure

Site Failure. Upon recovery, a participating site examines its log and does the following:

- Log contains < commit *T*> record: site executes redo(*T*).
- Log contains < abort T> record: site executes undo(T).
- Log contains <ready T> record, but no <abort T> or
 <precommit T> record: site consults C_i to determine the fate of T.
 - if C_i says T aborted, site executes **undo**(T) (and writes <**abort** T> record)
 - if C_i says T committed, site executes redo(T) (and writes <commit T> record)
 - if *C_i* says *T* precommitted, site resumes the protocol from receipt of precommit *T* message (thus recording
 <precommit *T*> in the log, and sending acknowledge *T* message sent to coordinator)

Handling Site Failure (Cont.)

- Log contains <precommit T> record, but no <abort T> or
 <commit T> record: site consults C_i to determine the fate of transaction T.
 - if C_i says *T* aborted, site executes **undo**(*T*)
 - if C_i says T committed, site executes **redo**(T)
 - if C_i says T still in precommit state, site resumes protocol at this point
- Log contains no <ready T> record for a transaction T: site executes undo(T) and writes <abort T> record.

Coordinator-Failure Protocol

- 1. The active participating sites select a new coordinator, C_{new}
- 2. C_{new} requests local status of T from each participating site
- 3. Each participating site, including C_{new} , determines the local status of *T*:
 - **Committed**. The log contains a <**commit** *T*> record.
 - Aborted. The log contains an *<abort T>* record.
 - **Ready**. The log contains a <**ready** *T*> record but no <**abort** *T*> or <**precommit** *T*> record.
 - **Precommitted**. The log contains a <precommit *T*> record but no <abort *T*> or <commit *T*> record.
 - Not ready. The log contains neither a <ready *T*> nor an <abort *T*> record.

A site that failed and recovered must ignore any **precommit** record in its log when determining its status.

4. Each participating site sends its local status to C_{new} .

Coordinator Failure Protocol (Cont.)

- 5. C_{new} decides either to commit or abort *T*, or to restart the three-phase commit protocol:
 - Commit state for any one participant \Rightarrow commit
 - Abort state for any one participant \Rightarrow abort
 - Precommit state for any one participant and above 2 cases do not hold ⇒

A precommit message is sent to those participants in the uncertain state. Protocol is resumed from that point.

Uncertain state at all live participants ⇒ abort
 Since at least n - k sites are up, the fact that all participants are in an uncertain state means that the coordinator has not sent a <commit T> message, implying that no site has committed T.

Coordinator Selection

- Backup coordinators
 - site which maintains enough information locally to assume the role of coordinator if the actual coordinator fails
 - executes the same algorithms and maintains the same internal state information as the actual coordinator
 - allows fast recovery from coordinator failure, but involves overhead during normal processing
- Election algorithms
 - used to elect a new coordinator in case of failures
 - Example: Bully Algorithm—applicable to systems where every site can send a message to every other site

Bully Algorithm

- If site *S_i* sends a request that is not answered by the coordinator within a time interval *T*, assume that the coordinator has failed; *S_i* tries to elect itself as the new coordinator.
- *S_i* sends an election message to every site with a higher identification number, *S_i* then waits for any of these processes to answer within *T*.
- If no response within T, assume that all sites with numbers greater than *i* have failed; S_i elects itself the new coordinator.
- If answer is received, S_i begins time interval T', waiting to receive a message that a site with a higher identification number has been elected.

Bully Algorithm (Cont.)

- If no message is sent within T', assume the site with a higher number has failed; S_i restarts the algorithm.
- After a failed site recovers, it immediately begins execution of the same algorithm.
- If there are no active sites with higher numbers, the recovered site forces all processes with lower numbers to let it become the coordinator site, even if there is a currently active coordinator with a lower number.

Concurrency Control

- Modify concurrency control schemes for use in distributed environment.
- We assume that each site participates in the execution of a commit protocol to ensure global transaction atomicity.

Single-Lock-Manager Approach

- System maintains a *single* lock manager that resides in a *single* chosen site, say S_i.
- When a transaction needs to lock a data item, it sends a lock request to S_i and lock manager determines whether the lock can be granted immediately
 - If yes, lock manager sends a message to the site which initiated the request
 - If no, request is delayed until it can be granted, at which time a message is sent to the initiating site

Single-Lock-Manager Approach (Cont.)

- The transaction can read the data item from *any* one of the sites at which a replica of the data item resides.
- In the case of a write, all the sites where a replica of the data item resides must be involved in the writing.
- Advantages of scheme:
 - Simple implementation
 - Simple deadlock handling
- Disadvantages of scheme are:
 - Bottleneck: lock manager site becomes a bottleneck
 - Vulnerability: system is vulnerable to lock manager site failure

Majority Protocol

- Local lock manager at each site administers lock and unlock requests for data items stored at that site.
- When a transaction wishes to lock an unreplicated data item *Q* residing at site *S_i*, a message is sent to *S_i*'s lock manager.
- If *Q* is locked in an incompatible mode, then the request is delayed until it can be granted.
- When the lock request can be granted, the lock manager sends a message back to the initiator indicating that the lock request has been granted.
- Advantage of simple implementation, however, since lock and unlock requests are no longer made at a single site, deadlock handling is more complex.

Majority Protocol (Cont.)

- In case of replicated data, majority protocol is more complicated to implement than the previous schemes
 - If Q is replicated at n sites, then a lock request message must be sent to more than half of the n sites in which Q is stored.
 - The transaction does not operate on Q until it has obtained a lock on a majority of the replicas of Q.
 - When writing the data item, transaction performs writes on all replicas.
- Requires 2(n/2 + 1) messages for handling lock requests, and (n/2 + 1) messages for handling unlock requests.
- Potential for deadlock even with single item e.g., each of 3 transactions may have locks on 1/3rd of the replicas of a data item

Biased Protocol

- Local lock manager at each site as in majority protocol, however, requests for shared locks are handled differently than requests for exclusive locks.
 - Shared locks. When a transaction needs to lock data item Q, it simply requests a lock on Q from the lock manager at one site containing a replica of Q.
 - Exclusive locks. When a transaction needs to lock data item Q, it requests a lock on Q from the lock manager at all sites containing a replica of Q.
- Advantage imposes less overhead on read operations.
- Disadvantage additional overhead on writes and complexity in handling deadlock.

Primary Copy

- Choose one replica to be the primary copy, which must reside in precisely one site (e.g., *primary site of Q*).
- When a transaction needs to lock a data item *Q*, it requests a lock at the primary site of *Q*.
- Concurrency control for replicated data handled similarly to unreplicated data—simple implementation.
- If the primary site of *Q* fails, *Q* is inaccessible even though other sites containing a replica may be accessible.

Timestamping

- Each site generates a unique local timestamp using either a logical counter or the local clock.
- Global unique timestamp is obtained by concatenating the unique local timestamp with the unique site identifier.

locally-unique	globally-unique
timestamp	site identifier

Timestamping (Cont.)

- A site with a slow clock will assign smaller timestamps \rightarrow "disadvantages" transactions
- Define within each site *S_i* a *logical clock* (*LC_i*), which generates the unique local timestamp
- Require that S_i advance its logical clock whenever a transaction T_i with timestamp <x,y> visits that site and x is greater than the current value of LC_i.
- In this case, site S_i advances its logical clock to the value x + 1.

Deadlock Handling

Consider the following two transactions and history:

T ₁ :	write(X)	T ₂ :	write(Y)
	write(Y)		write(X)

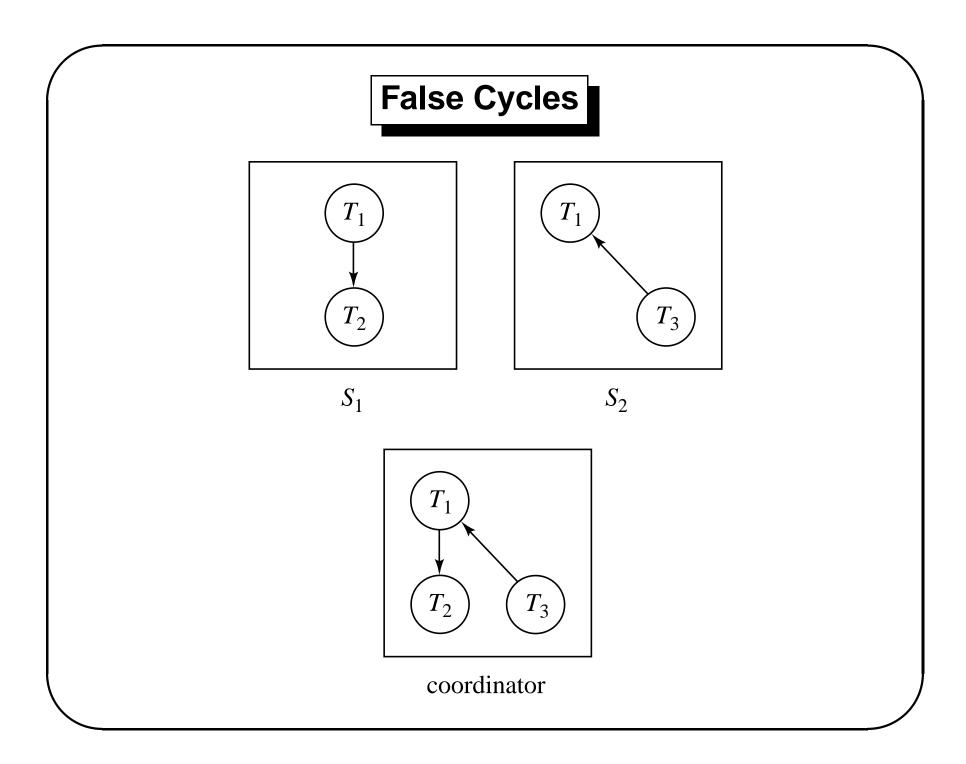
T ₁	T ₂	
X-lock on X write(X)		
wait for X-lock on Y	X-lock on Y write(Y) wait for X-lock on X	
deadlock		

Centralized Approach

- A global wait-for graph is constructed and maintained in a *single* site: the deadlock-detection coordinator.
 - *Real* graph: Real, but unknown, state of the system.
 - *Constructed* graph: Approximation generated by the controller during the execution of its algorithm.
- The global wait-for graph can be constructed when:
 - a new edge is inserted in or removed from one of the local wait-for graphs.
 - a number of changes have occurred in a local wait-for graph.
 - the coordinator needs to invoke cycle-detection.
- If the coordinator finds a cycle, it selects a victim and notifies all sites. The sites roll back the victim transaction.

Centralized Approach (Cont.)

- Unnecessary rollbacks may result when a *deadlock* has indeed occurred and a victim has been picked, and meanwhile one of the transactions was aborted for reasons unrelated to the deadlock.
- Unnecessary rollbacks can result from *false cycles* in the global wait-for graph; however, likelihood of false cycles is low.



False Cycles (Cont.)

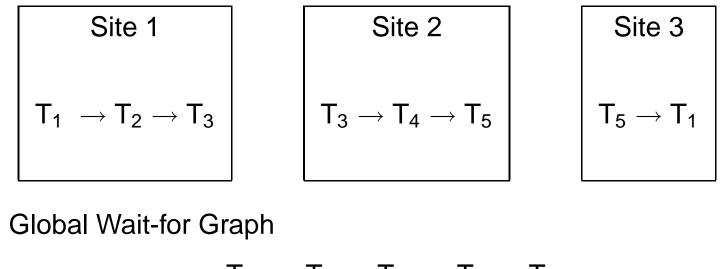
- Suppose that starting from state shown in figure,
 - 1. T_2 releases resources at S_1 (resulting in a message *remove* $T_1 \rightarrow T_2$ message from the Transaction Manager at site S_1 to the coordinator), and then
 - 2. T_2 requests a resource held by T_3 , at site S_2 (resulting in a message **insert** $T_2 \rightarrow T_3$ from S_2 to the coordinator)
- Suppose further that the **insert** message reaches before the **delete** message. The coordinator would then find a *false cycle*

$$T_1 \rightarrow T_2 \rightarrow T_3 \rightarrow T_1$$

- The false cycle above never existed in reality.
- False cycles cannot occur if two-phase locking is used

Fully Distributed Approach

- Each site has local wait-for graph; system combines information in these graphs to detect deadlock
- Local Wait-for Graphs



$$T_1 \rightarrow T_2 \rightarrow T_3 \rightarrow T_4 \rightarrow T_5$$

Fully Distributed Approach (Cont.)

- System model: a transaction runs at a single site, and makes requests to other sites for accessing non-local data.
- Each site maintains its own local wait-for graph in the normal fashion: there is an edge $T_i \rightarrow T_j$ if T_i is waiting on a lock held by T_j (note: T_i and T_j may be non-local).
- Additionally, arc $T_i \rightarrow T_{ex}$ exists in the graph at site S_k if
 - (a) T_i is executing at site S_k , and is waiting for a reply to a request made on another site, or
 - (b) T_i is non-local to site S_k , and a lock has been granted to T_i at S_k .
- Similarly, arc $T_{ex} \rightarrow T_i$ exists in the graph at site S_k if
 - (a) T_i is non-local to site S_k , and is waiting on a lock for data at site S_k , or
 - (b) T_i is local to site S_k , and has accessed data from an external site.

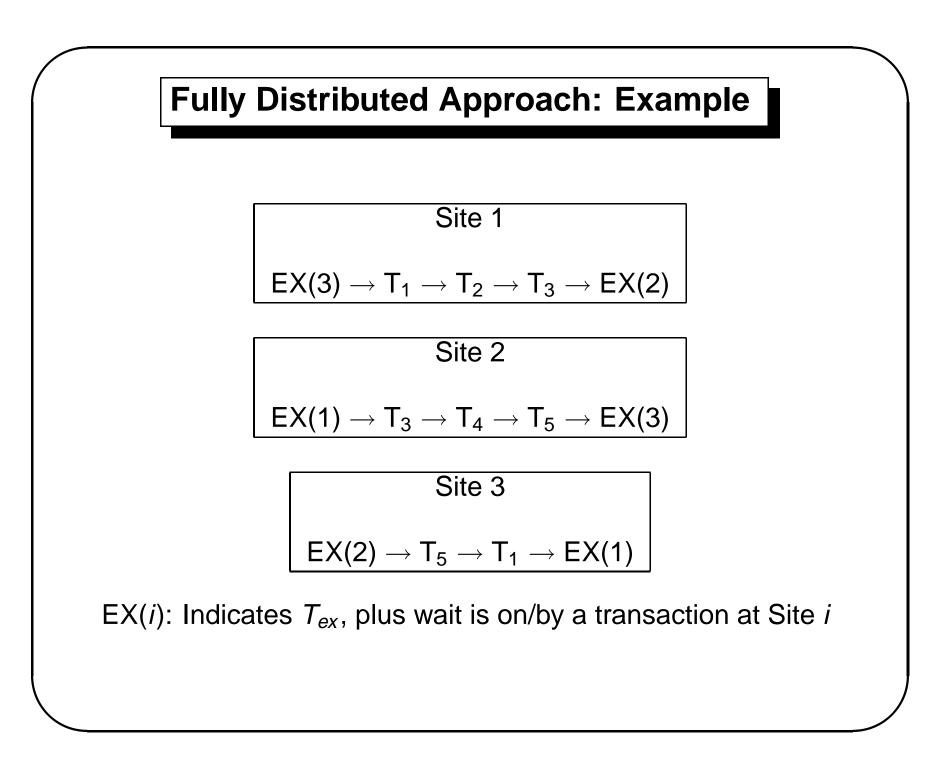
Fully Distributed Approach (Cont.)

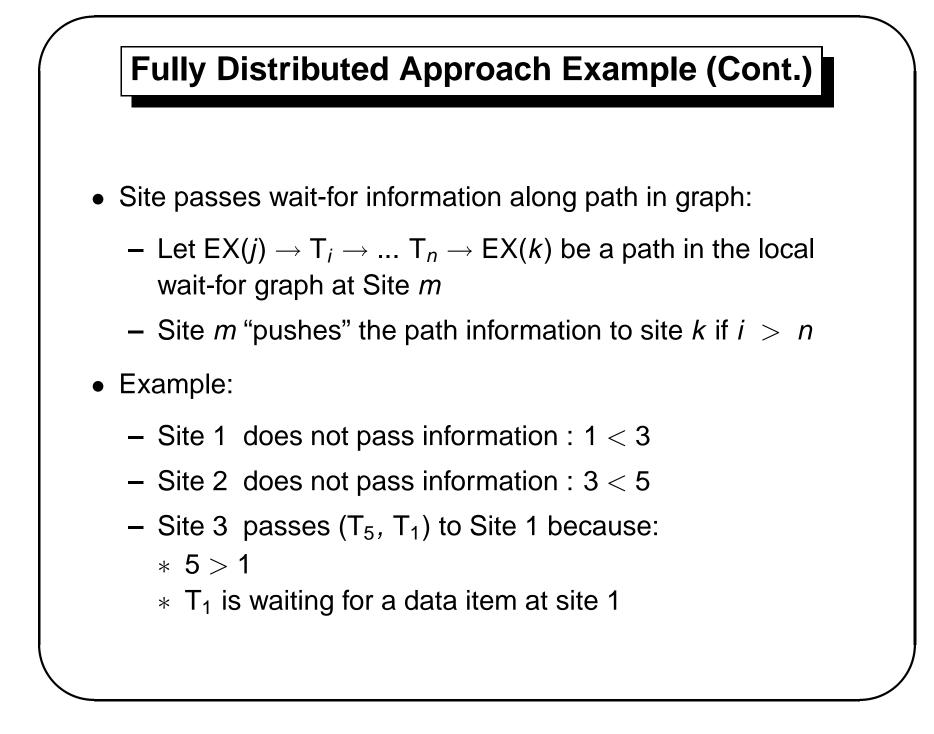
- Centralized Deadlock Detection all graph edges sent to central deadlock detector
- Distributed Deadlock Detection "path pushing" algorithm
- Path pushing initiated when a site detects a local cycle involving T_{ex} , which indicates *possibility* of a deadlock.
- Suppose cycle at site S_i is

$$T_{ex} \rightarrow T_i \rightarrow T_j \rightarrow \ldots \rightarrow T_n \rightarrow T_{ex}$$

and T_n is waiting for some transaction at site S_j . Then S_i passes on information about the cycle to S_j

- Optimization: S_i passes on information only if i > n.
- *S_j* updates it graph with new information and if it finds a cycle it repeats above process.





Fully Distributed Approach (Cont.) • After the path $EX(2) \rightarrow T_5 \rightarrow T_1 \rightarrow EX(1)$ has been pushed to Site 1 we have: Site 1 $EX(2) \rightarrow T_5 \rightarrow T_1 \rightarrow T_2 \rightarrow T_3 \rightarrow EX(2)$ Site 2 $\mathsf{EX}(1) \to \mathsf{T}_3 \to \mathsf{T}_4 \to \mathsf{T}_5 \to \mathsf{EX}(3)$ Site 3 $\mathsf{EX}(2) \to \mathsf{T}_5 \to \mathsf{T}_1 \to \mathsf{EX}(1)$

Fully Distributed Approach (Cont.)

- After the push, only Site 1 has new edges. Site 1 passes (T₅, T₁, T₂, T₃) to site 2 since 5 > 3 and T₃ is waiting for a data item at site 2
- The new state of the local wait-for graph:

Site 1

$$EX(2) \rightarrow T_5 \rightarrow T_1 \rightarrow T_2 \rightarrow T_3 \rightarrow EX(2)$$

Site 2

$$T_5 \rightarrow T_1 \rightarrow T_2 \rightarrow T_3 \rightarrow T_4$$

 \uparrow

Deadlock Detected

Site 3
EX(2)
$$\rightarrow$$
 T₅ \rightarrow T₁ \rightarrow EX(1)

Multidatabase Systems

- Software layer on top of existing database systems required to manipulate information in heterogeneous database
- Data models may differ (hierarchical, relational, etc.)
- Transaction commit protocols may be incompatible
- Concurrency control may be based on different techniques (locking, timestamping, etc.)
- System-level details almost certainly are totally incompatible

Advantages

- Preservation of investment in existing
 - hardware
 - systems software
 - applications
- Local autonomy and administrative control
- Allows use of special-purpose DBMSs
- Step towards a unified homogeneous DBMS

Unified View of Data

- Agreement on a common data model
- Agreement on a common conceptual schema
- Agreement on a single representation of shared data (that may be stored in multiple DBMSs)
- Agreement on units of measure
- Willingness to accept limited function in global transactions

Transaction Management

- Local transactions are executed by each local DBMS, outside of the MDBS system control.
- Global transactions are executed under MDBS control.
- Local autonomy—local DBMSs cannot communicate directly to synchronize global transaction execution and the MDBS has no control over local transaction execution.
 - local concurrency control scheme needed to ensure that DBMS's schedule is serializable
 - in case of locking, DBMS must be able to guard against local deadlocks
 - need additional mechanisms to ensure global serializability

Two-Level Serializability

- DBMS ensures local serializability among its local transactions, including those that are part of a global transaction.
- The MDBS ensures serializability among global transactions alone *ignoring the orderings induced by local transactions*.
- 2LSR does not ensure global serializability, however, it can fulfill requirements for *strong correctness*:
 - 1. Preserve consistency as specified by a given set of constraints
 - 2. Guarantee that the set of data items read by each transaction is consistent
- *Global-read protocol*: Global transactions can read, but not update, local data items; local transactions do not have access to global data. There are no consistency constraints between local and global data items.

Two-Level Serializability (Cont.)

- Local-read protocol: Local transactions have read access to global data; disallows all access to local data by global transactions.
 - A transaction has a value dependency if the value that it writes to a data item at one site depends on a value that it read for a data item on another site.
 - For strong correctness: No transaction may have a value dependency.
- Global-read—write/local-read protocol: Local transactions have read access to global data; global transactions may read and write all data;
 - No consistency constraints between local and global data items.
 - No transaction may have a value dependency.

Global Serializability

- Global 2PL—each local site uses a strict 2PL (locks are released at the end); locks set as a result of a global transaction are released only when that transaction reaches the end.
- Even if no information is available concerning the structure of the various local concurrency control schemes, a very restrictive protocol that ensures serializability is available.
 - Transaction-graph: a graph with vertices being global transaction names and site names.
 An undirected edge (*T_i*, *S_k*) exists if *T_i* is active at site *S_k*.
 - Global serializability is assured if transaction-graph contains no undirected cycles.

Ensuring Global Serializability

- Each site S_i has a special data item, called a *ticket*
- Every transaction T_j that runs at site S_k writes to the ticket at site S_j
- Ensures global transactions are serialized at each site, regardless of local concurrency control method, so long as the method guarantees local serializability
- Global transaction manager decides serial ordering of global transactions by controlling order in which tickets are accessed
- However, above protocol results in low concurrency between global transactions