

Chapter 1: Introduction

Database System Concepts, 5th Ed.

©Silberschatz, Korth and Sudarshan See <u>www.db-book.com</u> for conditions on re-use





Chapter 1: Introduction

- Purpose of Database Systems
- View of Data
- Database Languages
- Relational Databases
- Database Design
- Object-based and semistructured databases
- Data Storage and Querying
- Transaction Management
- Database Architecture
- Database Users and Administrators
- Overall Structure
- History of Database Systems



Database Management System (DBMS)

- DBMS contains information about a particular enterprise
 - Collection of interrelated data
 - Set of programs to access the data
 - An environment that is both *convenient* and *efficient* to use
- Database Applications:
 - Banking: all transactions
 - Airlines: reservations, schedules
 - Universities: registration, grades
 - Sales: customers, products, purchases
 - Online retailers: order tracking, customized recommendations
 - Manufacturing: production, inventory, orders, supply chain
 - Human resources: employee records, salaries, tax deductions
- Databases touch all aspects of our lives





Purpose of Database Systems

- In the early days, database applications were built directly on top of file systems
- Drawbacks of using file systems to store data:
 - Data redundancy and inconsistency
 - Multiple file formats, duplication of information in different files
 - Difficulty in accessing data
 - Need to write a new program to carry out each new task
 - Data isolation multiple files and formats
 - Integrity problems
 - Integrity constraints (e.g. account balance > 0) become "buried" in program code rather than being stated explicitly
 - Hard to add new constraints or change existing ones



Purpose of Database Systems (Cont.)

- Drawbacks of using file systems (cont.)
 - Atomicity of updates
 - Failures may leave database in an inconsistent state with partial updates carried out
 - Example: Transfer of funds from one account to another should either complete or not happen at all
 - Concurrent access by multiple users
 - Concurrent accessed needed for performance
 - Uncontrolled concurrent accesses can lead to inconsistencies
 - Example: Two people reading a balance and updating it at the same time
 - Security problems
 - Hard to provide user access to some, but not all, data
- Database systems offer solutions to all the above problems





Levels of Abstraction

- Physical level: describes how a record (e.g., customer) is stored.
- Logical level: describes data stored in database, and the relationships among the data.

type customer = record

customer_id : string; customer_name : string; customer_street : string; customer_city : integer;

end

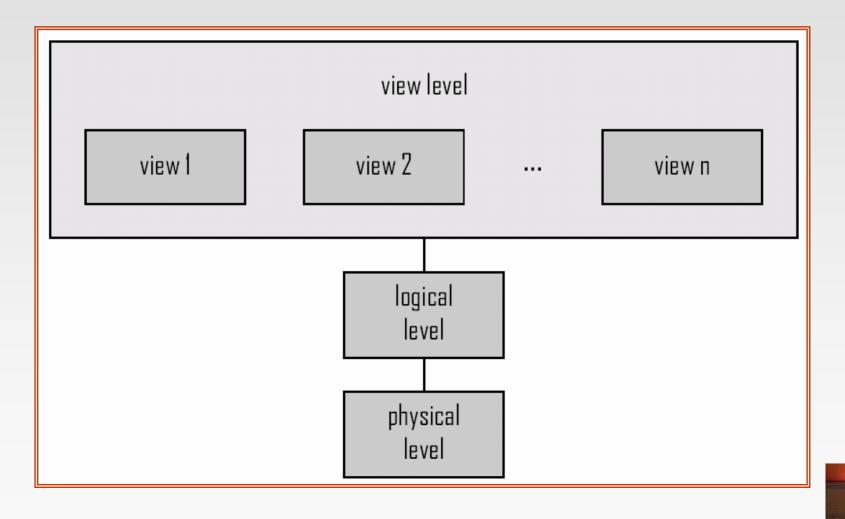
View level: A way to hide: (a) details of data types and (b) information (such as an employee's salary) for security purposes.





View of Data


An architecture for a database system





Instances and Schemas

- Similar to types and variables in programming languages
- Schema the logical structure of the database
 - Example: The database consists of information about a set of customers and accounts and the relationship between them)
 - Analogous to type information of a variable in a program
 - **Physical schema**: database design at the physical level
 - Logical schema: database design at the logical level
- Instance the actual content of the database at a particular point in time
 - Analogous to the value of a variable
- Physical Data Independence the ability to modify the physical schema without changing the logical schema
 - Applications depend on the logical schema
 - In general, the interfaces between the various levels and components should be well defined so that changes in some parts do not seriously influence others.





Data Models

- A collection of tools for describing
 - Data
 - Data relationships
 - Data semantics
 - Data constraints
- Relational model
- Entity-Relationship data model (mainly for database design)
- Object-based data models (Object-oriented and Object-relational)
- Semistructured data model (XML)
- Other older models:
 - Network model
 - Hierarchical model





Data Manipulation Language (DML)

- Language for accessing and manipulating the data organized by the appropriate data model
 - DML also known as query language
- Two classes of languages
 - Procedural user specifies what data is required and how to get those data
 - Declarative (nonprocedural) user specifies what data is required without specifying how to get those data
- SQL is the most widely used query language





Data Definition Language (DDL)

- Specification notation for defining the database schema Example: create table account (account-number char(10), balance integer)
- DDL compiler generates a set of tables stored in a *data dictionary*
- Data dictionary contains metadata (i.e., data about data)
 - Database schema
 - Integrity constraints
 - Domain constraints
 - Referential integrity (references constraint in SQL)
 - Assertions
 - Authorization
- Data storage and definition language
 - Specifies the storage structure and access methods used





Relational Databases

- A relational database is based on the relational data model
- Data and relationships among the data is represented by a collection of tables
- Includes both a DML and a DDL
- Most commercial relational database systems employ the SQL query langue.





Relational Model

Example of tabular data in the relational model						
customer_id	customer_name	customer_street	customer_city	account_number		
192-83-7465	Johnson	12 Alma St.	Palo Alto	A-101		
192-83-7465	Johnson	12 Alma St.	Palo Alto	A-201		
677-89-9011	Hayes	3 Main St.	Harrison	A-102		
182-73-6091	Turner	123 Putnam St.	Stamford	A-305		
321-12-3123	Jones	100 Main St.	Harrison	A-217		
336-66-9999	Lindsay	175 Park Ave.	Pittsfield	A-222		
019-28-3746	Smith	72 North St.	Rye	A-201		



Attributes



A Sample Relational Database

customer_id	customer_name	customer_street		customer_city			
192-83-7465	Johnson	12 Alm	a St.	Palo Alto			
677-89-9011	Hayes	3 Main	St.	Harrison			
182-73-6091	Turner	123 Put	tnam Ave.	Stamford			
321-12-3123	Jones	100 Ma	in St.	Harrison			
336-66-9999	Lindsay	175 Par	k Ave.	Pittsfield			
019-28-3746	Smith	72 Nort	th St.	Rye			
(a) The <i>customer</i> table							
account_number balance							
	A-101		500				
	A-21	5	700				
	A-10	2 .	400				
	A-30	5	350				
	A-20		900				
	A-21		750				
	A-22	2	700				
	(b) The <i>account</i> table						
192-83-7465		A-101					
192-83-7465		A-201					
019-28-3746		A-215					
	677-89-9011		102				
	182-73-6091	A-305					
	321-12-3123	A-2					
	336-66-9999						
	019-28-3746	28-3746 A-201					
(c) The <i>depositor</i> table							




Database System Concepts - 5th Edition, Sep 6, 2006





SQL: widely used non-procedural language

- Example: Find the name of the customer with customer-id 192-83-7465
 - select customer.customer_name
 - from customer
 - where customer.customer_id = '192-83-7465'
- Example: Find the balances of all accounts held by the customer with customer-id 192-83-7465
 - select account.balance
 - from depositor, account
- Application programs generally access databases through one of
 - Language extensions to allow embedded SQL
 - Application program interface (e.g., ODBC/JDBC) which allow SQL queries to be sent to a database






Database Design

The process of designing the general structure of the database:

- Logical Design Deciding on the database schema. Database design requires that we find a "good" collection of relation schemas.
 - Business decision What attributes should we record in the database?
 - Computer Science decision What relation schemas should we have and how should the attributes be distributed among the various relation schemas?

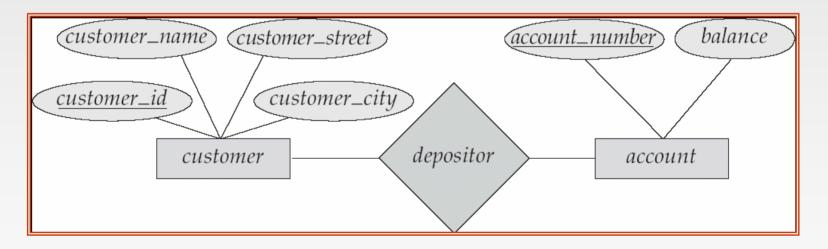
Physical Design – Deciding on the physical layout of the database






The Entity-Relationship Model

- Models an enterprise as a collection of *entities* and *relationships*
 - Entity: a "thing" or "object" in the enterprise that is distinguishable from other objects
 - Described by a set of *attributes*
 - Relationship: an association among several entities
- Represented diagrammatically by an *entity-relationship diagram:*








Object-Relational Data Models


- Extend the relational data model by including object orientation and constructs to deal with added data types.
- Allow attributes of tuples to have complex types, including non-atomic values such as nested relations.
- Preserve relational foundations, in particular the declarative access to data, while extending modeling power.
- Provide upward compatibility with existing relational languages.





XML: Extensible Markup Language

- Defined by the WWW Consortium (W3C)
- Originally intended as a document markup language not a database language
- The ability to specify new tags, and to create nested tag structures made XML a great way to exchange data, not just documents
- XML has become the basis for all new generation data interchange formats.
- A wide variety of tools is available for parsing, browsing and querying XML documents/data





Storage Management

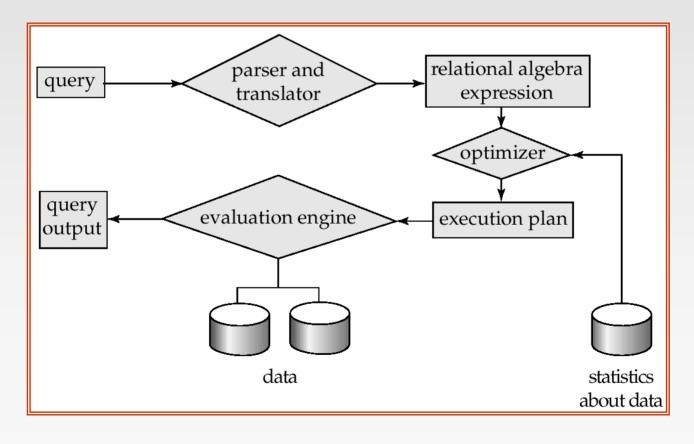
- Storage manager is a program module that provides the interface between the low-level data stored in the database and the application programs and queries submitted to the system.
- The storage manager is responsible to the following tasks:
 - Interaction with the file manager
 - Efficient storing, retrieving and updating of data
- Issues:
 - Storage access
 - File organization
 - Indexing and hashing







- 1. Parsing and translation
- 2. Optimization
- 3. Evaluation







Query Processing (Cont.)

- Alternative ways of evaluating a given query
 - Equivalent expressions
 - Different algorithms for each operation
- Cost difference between a good and a bad way of evaluating a query can be enormous
- Need to estimate the cost of operations
 - Depends critically on statistical information about relations which the database must maintain
 - Need to estimate statistics for intermediate results to compute cost of complex expressions





Transaction Management

- A transaction is a collection of operations that performs a single logical function in a database application
- Transaction-management component ensures that the database remains in a consistent (correct) state despite system failures (e.g., power failures and operating system crashes) and transaction failures.
- Concurrency-control manager controls the interaction among the concurrent transactions, to ensure the consistency of the database.






Database Architecture

The architecture of a database systems is greatly influenced by the underlying computer system on which the database is running:

- Centralized
- Client-server
- Parallel (multi-processor)
- Distributed





Database Users

Users are differentiated by the way they expect to interact with the system

- Application programmers interact with system through DML calls
- **Sophisticated users** form requests in a database query language
- Specialized users write specialized database applications that do not fit into the traditional data processing framework
- Naïve users invoke one of the permanent application programs that have been written previously
 - Examples, people accessing database over the web, bank tellers, clerical staff





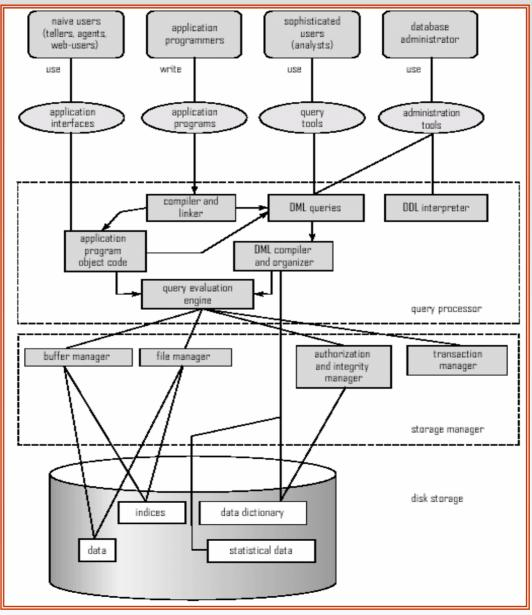
Database Administrator

- Coordinates all the activities of the database system; the database administrator has a good understanding of the enterprise's information resources and needs.
- Database administrator's duties include:
 - Schema definition
 - Storage structure and access method definition
 - Schema and physical organization modification
 - Granting user authority to access the database
 - Specifying integrity constraints
 - Acting as liaison with users
 - Monitoring performance and responding to changes in requirements





Overall System Structure



Database System Concepts - 5th Edition, Sep 6, 2006

©Silberschatz, Korth and Sudarshan



History of Database Systems


- 1950s and early 1960s:
 - Data processing using magnetic tapes for storage
 - Tapes provide only sequential access
 - Punched cards for input
- Late 1960s and 1970s:
 - Hard disks allow direct access to data
 - Network and hierarchical data models in widespread use
 - Ted Codd defines the relational data model
 - Would win the ACM Turing Award for this work
 - IBM Research begins System R prototype
 - UC Berkeley begins Ingres prototype
 - High-performance (for the era) transaction processing







- 1980s:
 - Research relational prototypes evolve into commercial systems
 - SQL becomes industrial standard
 - Parallel and distributed database systems
 - Object-oriented database systems
- 1990s:
 - Large decision support and data-mining applications
 - Large multi-terabyte data warehouses
 - Emergence of Web commerce
- 2000s:
 - XML and XQuery standards
 - Automated database administration





End of Chapter 1

Database System Concepts, 5th Ed.


©Silberschatz, Korth and Sudarshan See <u>www.db-book.com</u> for conditions on re-use





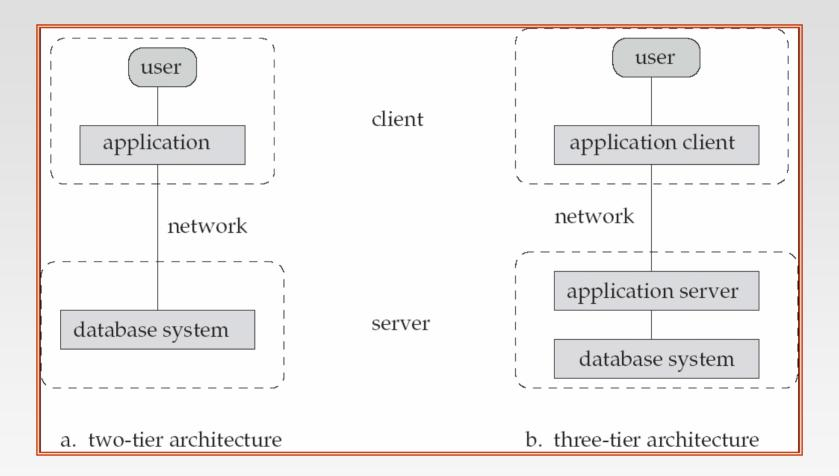
Figure 1.4

customer_id	account_number	balance
192-83-7465	A-101	500
192-83-7465	A-201	900
019-28-3746	A-215	700
677-89-9011	A-102	400
182-73-6091	A-305	350
321-12-3123	A-217	750
336-66-9999	A-222	700
019-28-3746	A-201	900











Database System Concepts - 5th Edition, Sep 6, 2006

©Silberschatz, Korth and Sudarshan